

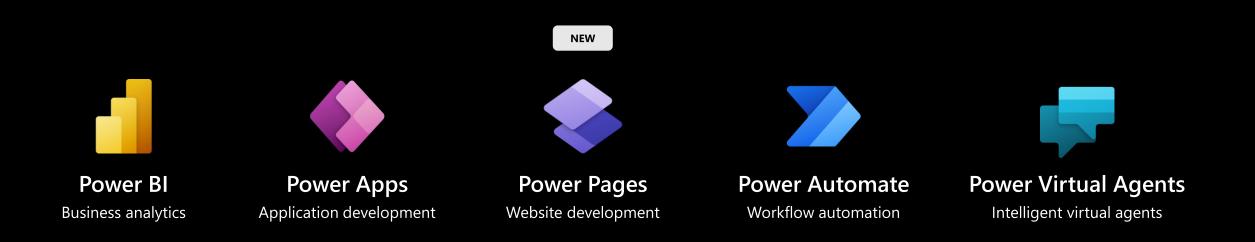
### What's new and what's next for the Microsoft Power Platform

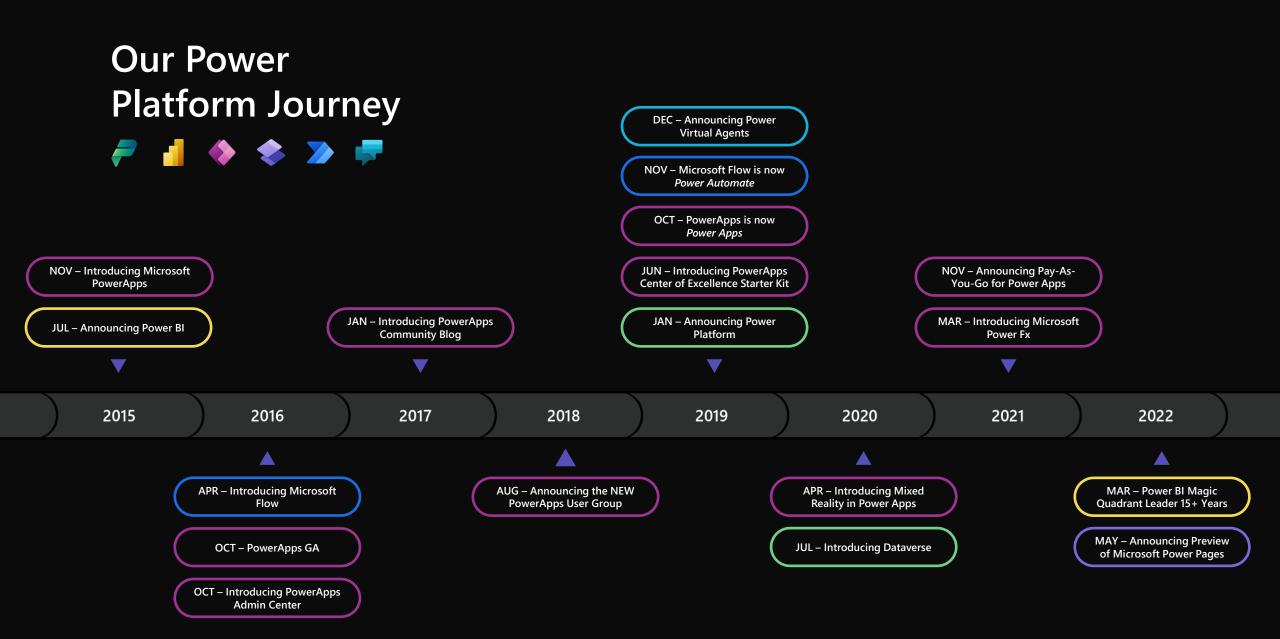
Harald Wentein Sr. GTM Lead – Microsoft Power Platform – Western Europe

**in** www.linkedin.com/in/haraldwentein

### **Microsoft Power Platform**

No code, low code, and pro code - all are welcome







# 27M+

active users on the Power Platform <u>every</u> month

# **1.4M+** Community Members

•••

407 User groups



### **Microsoft Mission**

Empower every person and every organization on the planet to achieve more

# **Power Platform**



**Collaborative Apps** 

## Building Collaborative Apps with the Power Platform



Cards

Rapidly build adaptive cards in low code

	Power Apps	, р <sub>Sea</sub>	rch		≜	Environment MPPC2022-KeynoteDe	Q @ ? MM
	– Back 📫 View - Microsoft Teams Fallback Text	~ =			student_ranking_room Ø		(} JSON D Play
	Tree View         + New screen         ✓ 𝒫 student_ranking_room         > □ main	× 		s Ranking Room 1t 45337a12 esting economics project lookir	<b>CHARTES</b>	AdaptiveCard Properties Advance OnShow ① Fallback text ①	ed fx Power Fx
(x)	<ul> <li>&gt; waiting</li> <li>&gt; details</li> <li>&gt; final</li> </ul>		economies. Open comp Leadership = \$"{leadership_score} of {score_max}" $\bigodot$ $\bigcirc$ Add an optional comment to	elete candidate profile Service =\$"{service_score} of {score_max}" ()	Vision	Speak ① Language ① Minimum height ① Content alignment ① Background image ①	
		ļ					

Coauthoring

### Multiple developers for the same app simultaneously

° ⊦	Iome 🗙 🛛 😅 Basics 🗙 🗍 🖿	) Whiteb X	🚸 Powe	r/ 🗙   🚸 Power/ 🗙   💁 Mail- N :	× 🚸 Applica 🗙 🚦 Rating 🖂	👘 Cha	at \ ×   (	Power / >	<   +	- 0	×
$\leftarrow$	C https://make.p	owerapps.com	/e/7ad82e	35-9bb8-ea1f-809e-bbbe1a9fb619/s/	00000001-0000-0000-0001-00000000	0009b/ap	p/edit/7b9	2428b-dc2e.		ô 🌒	
	Power Apps   Application	n Review					invironment MPPC2022-I	KeynoteDe	. Q	∰?	
$\leftarrow$	Back + Add page 🐯 S	settings ····				9		Comments	🔒 Save 🗖 I	Publish D	Play
=	Pages	×				<u>ن</u> م	<	Comme	nts		×
	✓ Search					,	Stu			다 New	v
*=	+ Add page		= ☆	← 🖾 Show Chart → New	🛍 Delete   💛 🖒 Refresh	:	Students view	Luca N	Machetti		]
	🕀 Арр	3	50	Active Students $\vee$	E Search this view		view	I was th	What do you thin hinking a dashboar	d would help	
₽-	∨ Students		<b>*</b> *	○ First name ∨	Last name ∨	GF	PA		ers see trends acros ber 19, 2022 at 12:38	Carlos and a second bit set a	
	Students form	9	僮	Anna	Aljanaki	2	4.0	@men	tion or reply		
	Students view		Ø	Monica	Rays	2	4.0				
	✓ Students and Ratings			Sigrún	Kristjánsd	ŝ	3.6				
	Students and Rating			Joanna	Krawczyk		3.6				
	Students and Rating	gs view					_				
	∨ 🖪 Dashboards			Komil	Amonzoda		26				
	GPA & ratings		$\square$	1 - 50 of 102		← Page	e 1				
Ŕ	Get Started	0	-	ponsive (630 x 441) 🗸		+ 100 %	¢				
				Q 🔡	📀 🗒 🧾			^	、 Ų	3:10 PN 9/19/2022	M り 2 り

Maker matching


Find your organization's internal resources

	Power Apps   Cost Estimator_1613	3			A Contoso	nt (default)	¢۵	3	? 😤
~	- Back File <u>Home</u> Insert View	Action Sett	ings		Cost Estimator_1613	8 0 7	Ç	۶ ۵	4 ?
	7 New screen ∨ At Theme ∨ Oper	Sans	If(logical_test, true_value,) logical_t	est: A condition that results in a boolean value.					
On	Select v	$= \int x \vee$	If(Oropdown1, SelectedText.Fil	lter8y="Closed"    JobsListGallery.Selected.JobId	in Rooms.JobId),				~
=	Tree view	<		(FlooringRecord:Defaults(Floorings),JobRecord:Look	KUp(Jobs,JobId=J <mark>obsL</mark>	istGallery.Selecto	d.JobId	))));	>
8	Ø Search	7	Contraction Contraction Contraction						
+	+ New screen ~	1							
5,	I App		🖙 Format text 🛛 🗮 Remove form	natting O Find and replace					
Ø ₩	<ul> <li>✓ CperilobPage</li> <li>☑ TextBox20</li> <li>☑ Button1_3</li> <li>☑ Button1_2</li> <li>☑ Button1</li> <li>☑ Rectangle12</li> <li>☑ Group4</li> <li>☑ Group3</li> <li>&gt; 🔛 JobsListGallery</li> <li>🔤 Image1</li> </ul>		03/25/2016 Devid Veskoro 1220 986 04/12/2016 Cecilia Maldonado escoros 04/18/2016 Marici Barden 1960 44 04/28/2016 Dobbie Stein 12:0006	425.255.0103 Divela@comeas.com		Display mode Visible Position Size Padding Color Border	671 2 353 We 5 5 1 6	k dth op ett	Bottom
	<ul> <li>TextBox1_6</li> <li>TextBox1_5</li> </ul>			Delete Begin estimate		Border radius	Open	Sans	) ~
¢	Z TextBox1_4					Font size			14
Ŕ	TextBox1_3	D Ope	nJobPa 🗸 🕞 Button1		+ 60 % 🖍	Font weight	B Ser	mibold	~

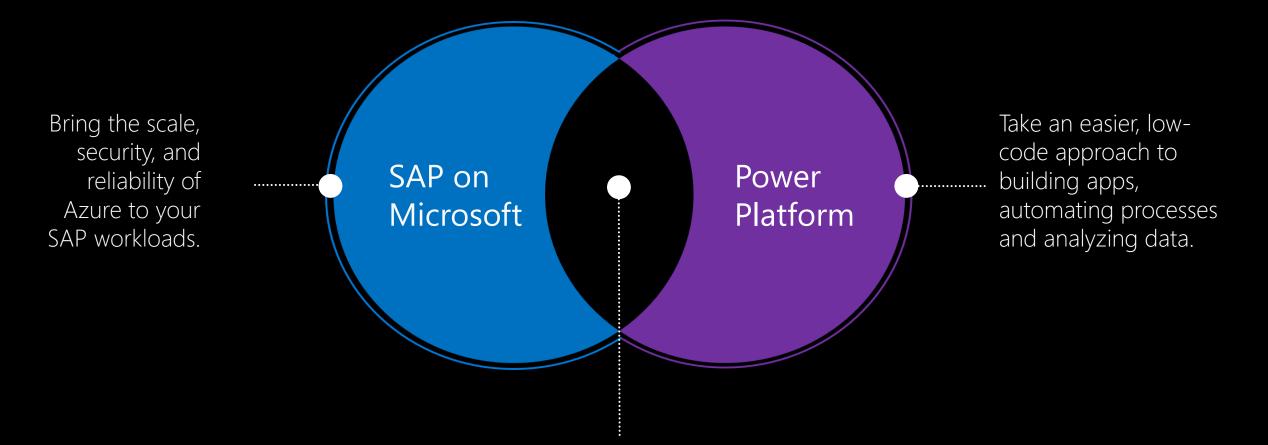
Maker matching using an integrated virtual agent in Power Apps (preview) - Power Apps | Microsoft Learn

# **Power Platform**



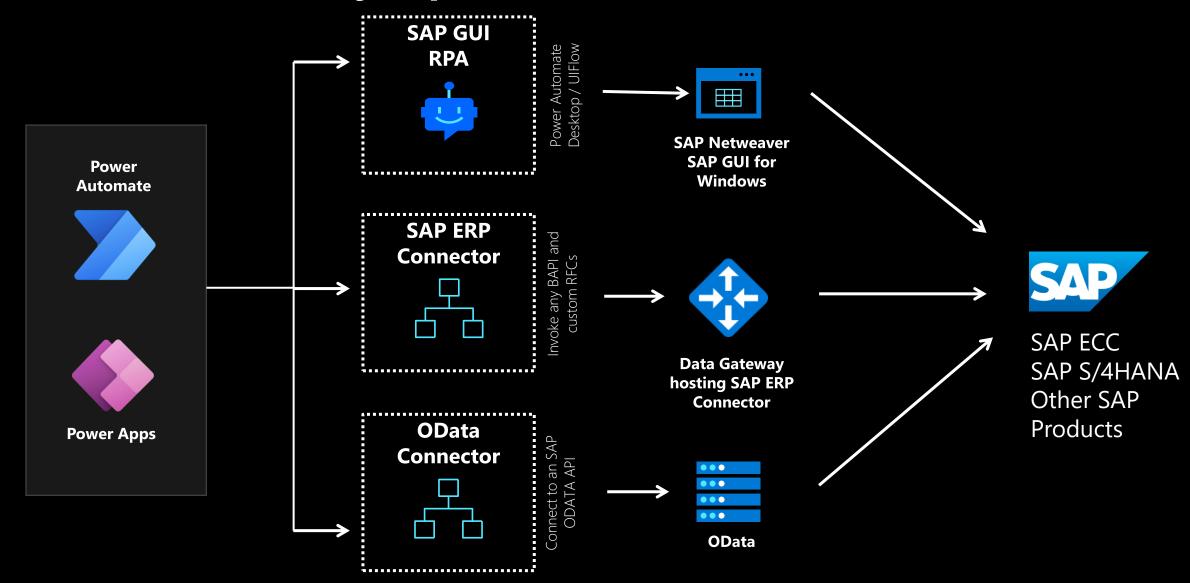


## Powerful platforms, better together



Empower everyone in your organization to build more productive SAP solutions, from deeper analytics to more efficient business processes - all while protecting mission critical SAP data.

# SAP connectivity options for Power Platform





# Pre-build Power Apps

- Order to Cash
- Procure to Pay
- Record to Report
- Make to Stock/Make to Order (MRP)

Hicrosoft		Jon Giln	nan 👰
=	+ Create 🖌 Change 🖸 Confirm	٩ 4500000579	
<ul><li></li></ul>	Details Attachments		Ö
Vendors Requisitions	Vendor *     Vendor Name     Order Type *     Purch Org *     Header Text       197     VANDELAY INDUSTRIES     NB     HLTH     Image: Constraint of the second seco		
Purchase Orders Goods Receipts	Purch Group *     Created On     Created By     Total Price       HLT     9/15/2022     JON     \$450.00		
Vendor Invoices	Items		_
Vendor Payments	Item 1 Material Plant Description Quantity Unit Unit Price Total Price	Requisition De	tails
(\$) Finance $\lor$	1         OFFICE SUPPLIES         0001         LASER PRINTER         1         EA         \$ 250.00         \$ 250.00	Vie	?W
Production ~	2 OFFICE SUPPLIES 0001 PRINTER PAPER 10 EA \$10.00 \$100.00	Vie	2W
🔑 Tools 🛛 🗸 🗸	3 OFFICE SUPPLIES 0001 PRINTER TONER 1 EA \$100.00 \$100.00	Vie	2W

<u>Understand prebuilt solution available for integrating SAP with Power Platform (preview) - Power Automate</u> <u>Microsoft Learn</u>

### Pre-build Power Automate Flows

- Order to Cash
- Procure to Pay
- Record to Report
- Make to Stock/Make to Order (MRP)

=	ApprovePurchaseOrder			り Undo 🤇 Redo	Comments	🔡 Save	V Flow checker	📕 Test
<b></b> Home		PowerApps			····			
🖒 Approvals								
□/ <sup>□</sup> My flows		$\{x\}$ Order	$\checkmark$		····			
+ Create			(+)		Ŭ			
건 Templates			¥		· · · ·			
ల్లో Connectors		BAPI PO RELE	_		···· ()			
🖯 Data 🗸 🗸		*SAP system	SAP Developm ×					
🗄 Monitor 🗸 🗸		*RFC name	BAPI_PO_RELEASE		×			
⟨∂ Al Builder ∨		RFC Group filter	*:All RFC groups		~			
		Session Id	The optional stateful session Id as a string	for stateful RFC. If no sess	ion ld is pr			
(🕃) Process advisor		* PO_REL_CODE	01					
Solutions		* PURCHASEORDER	(x) Order x					
🛄 Learn		NO_COMMIT	Commit Work Yes/No					
		USE_EXCEPTIONS	Set Exceptions and Issue Error Messages					
		RETURN	Return Messages		â			
		Show advanced option	5 ∨					
			(+)					
			ý.					

<u>Understand prebuilt solution available for integrating SAP with Power Platform (preview) - Power Automate</u> <u>Microsoft Learn</u>

# **Power Platform**



# Image to App

Image     Components	Upload an image or a screenshot of an existing form. Or, start with our sample image to get an idea of how the process works. Name * Reservation
 Data Table	Image     O Upload my own     Registration Form       Image     Registration Form       Register now while seats are still available!
<ul> <li>Columns (optional)</li> <li>Review</li> </ul>	Appointment Scheduler   First Name   Last Name    First Name   Last Name      First Name   First Name   Last Name      First Name   First Name   Last Name      First Name   First Name   Last Name      First Name   First Name   Last Name      First Name   First Name   Last Name      First Name      First Name   Last Name      First Name            First Name  First Name  Last Name  First Name Last Name  First Name Last Name  First Name Last Name First Name Last Name First Name Last Name Payme
	Format Tablet

III Microsoft Power Apps

 $\leftarrow$  Upload an image

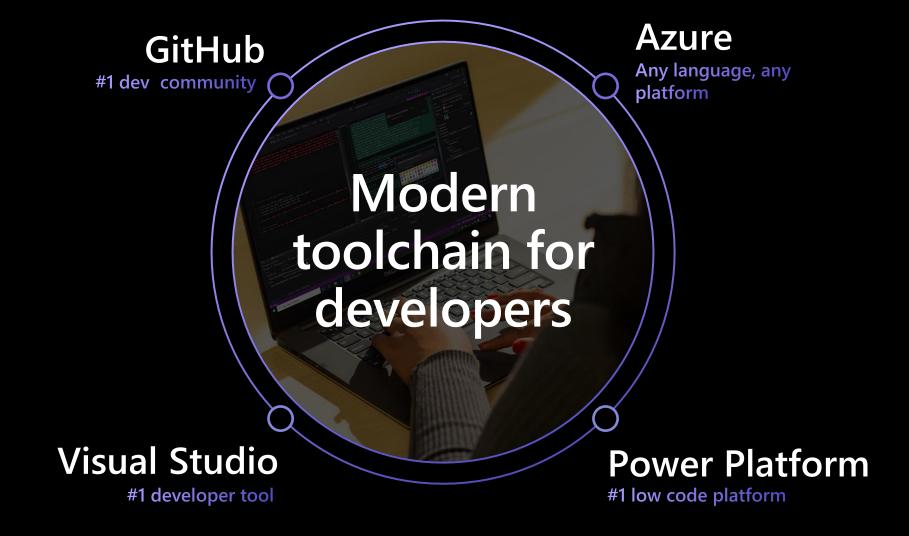


# Natural language to cloud flow in Power Apps & Power Automate

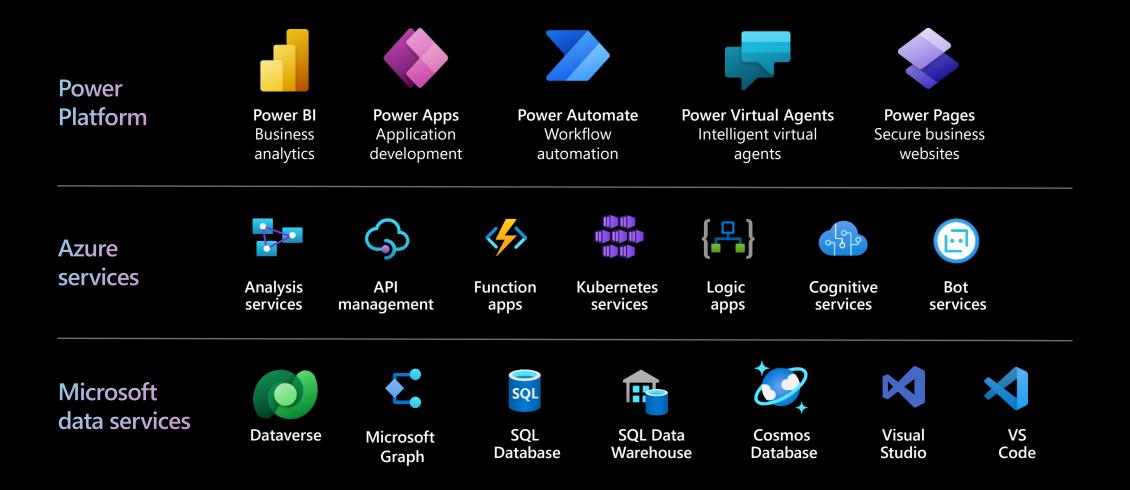
# **Power Platform**



**Pro Devs** 

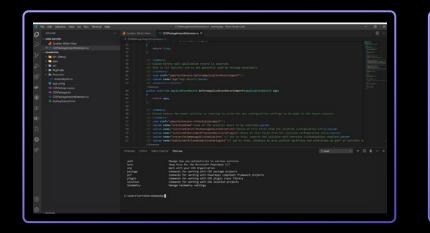


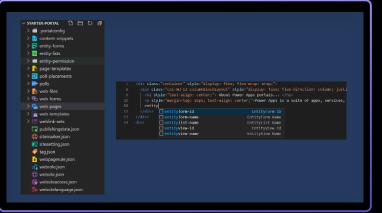
### Power Platform is built on a platform that lasts

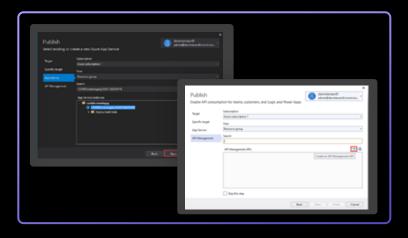


### **Power Platform Visual Studio extensions**

Unlock the power of Visual Studio and Visual Studio Code with Power Platform







Extend directly from VS Code

The VS Code extension for Power Platform enables js / ts extensibility

#### Configure portals using VS Code

The VS Code extension for Power Apps portals adds CSS, HTML, and ts/js customization

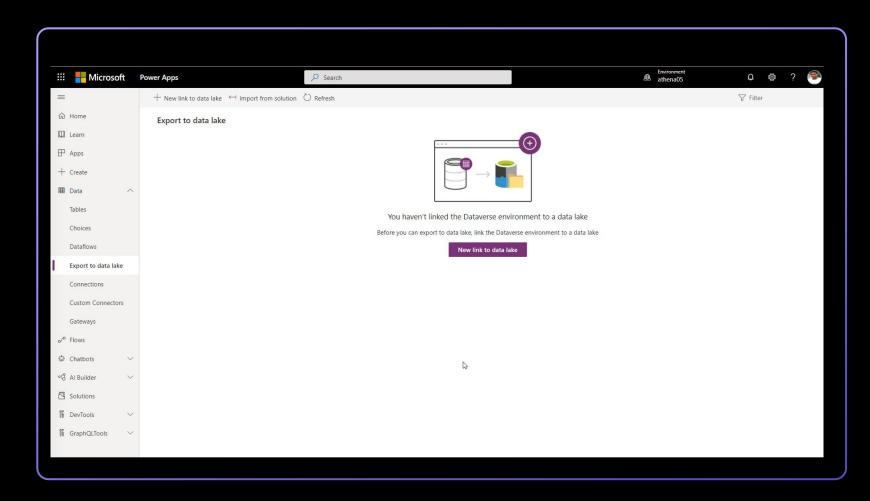
#### Seamlessly publish your API

The Visual Studio extension can publish APIs in Azure API management while deploying a Power Platform connector.

# Synapse Link for the Power Platform

### Bridges apps and Synapse

- $\cdot$  One click configuration
- Real-time replication from Dataverse to a Synapse workspace
- Carries Common Data Model format and metadata from Dataverse to Synapse
- Supports all transactional apps built on Dataverse (Power Apps, Dynamics 365, Project, Teams Approvals, etc.)



### **Power Platform Pipelines**

Built-in deployment pipelines reduce friction, deliver more visibility, and simplify collaboration

#### **Coming in Nov**

Configure deployments without leaving the low code experience

Validates dependencies, what-if deployments, and built-in audit trail covering all activities

Reduce friction and improve collaboration for fusion teams

	x + tps://make.powerapps.com	Q. Sea	rch			− □ ×
←     →     ○     ✓     https       III     Power Apps       III     ←     →     ↓       ←     Back to solutions     ↓       Contoso	Publish all customizations → Export 3 Overview: Contoso	Ø Deploy ♀ Manage search index ∨	ြို Clone 🗸 🥳 Translations 🛍	Delete ····		
Overview       T     Objects       T     History	Details       Display name Contoso     Package type Unmanaged       Name Contoso     Publisher Contoso       Created on Dec 19, 2019 9:57 AM     Patch No       Version 1.0.0.6     Hermitian (Contos)		Solution status	ın	Dataverse search         Improve your search results by manage this feature on and off from within you	G Manage search index
	Recently modified objects         Image: Display name ↑         Image: Customers         Image: Display name ↑         Image: Display name ↑ <td< td=""><td>Name       ···     crfd_Customers       ···     crfd_Employees       ···     crfd_Check-in       ···     crfd_Support       ···     crfd_MatchCustomer</td><td>Type       Table       Table       Canvas app       Chatbot       Flow</td><td>Last modified 1 day ago 1 day ago 1 day ago 1 day ago 1 day ago</td><td>Owner       Mona Kane       Mona Kane       Mona Kane       Mona Kane       Mona Kane</td><td></td></td<>	Name       ···     crfd_Customers       ···     crfd_Employees       ···     crfd_Check-in       ···     crfd_Support       ···     crfd_MatchCustomer	Type       Table       Table       Canvas app       Chatbot       Flow	Last modified 1 day ago 1 day ago 1 day ago 1 day ago 1 day ago	Owner       Mona Kane       Mona Kane       Mona Kane       Mona Kane       Mona Kane	

# **Power Platform**



# Governance

### **Power Platform Adoption Guidance**

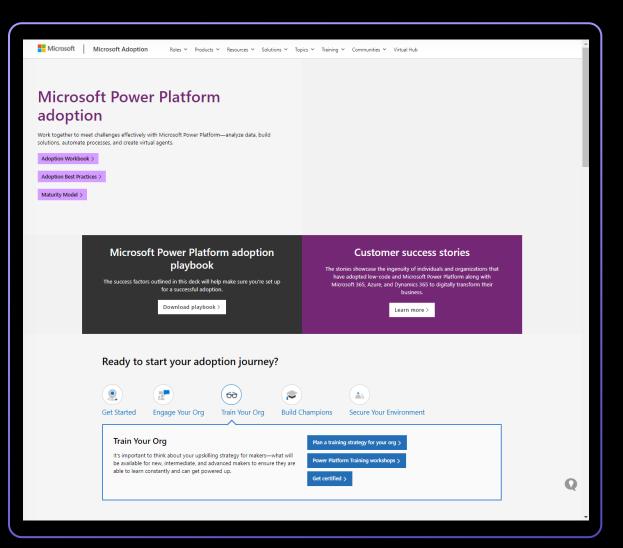
Access Power Platform guidance as part of your Microsoft adoption journey

Detailed guidance on adoption best practices for Power Platform across the organization.

Understand how to best define your strategy and vision, implement the right guard rails, and nurture and grow your internal community.

Understand how to leverage the Center of Excellence (CoE) Starter Kit.

Access Power Platform guidance aka.ms/powerplatadoption

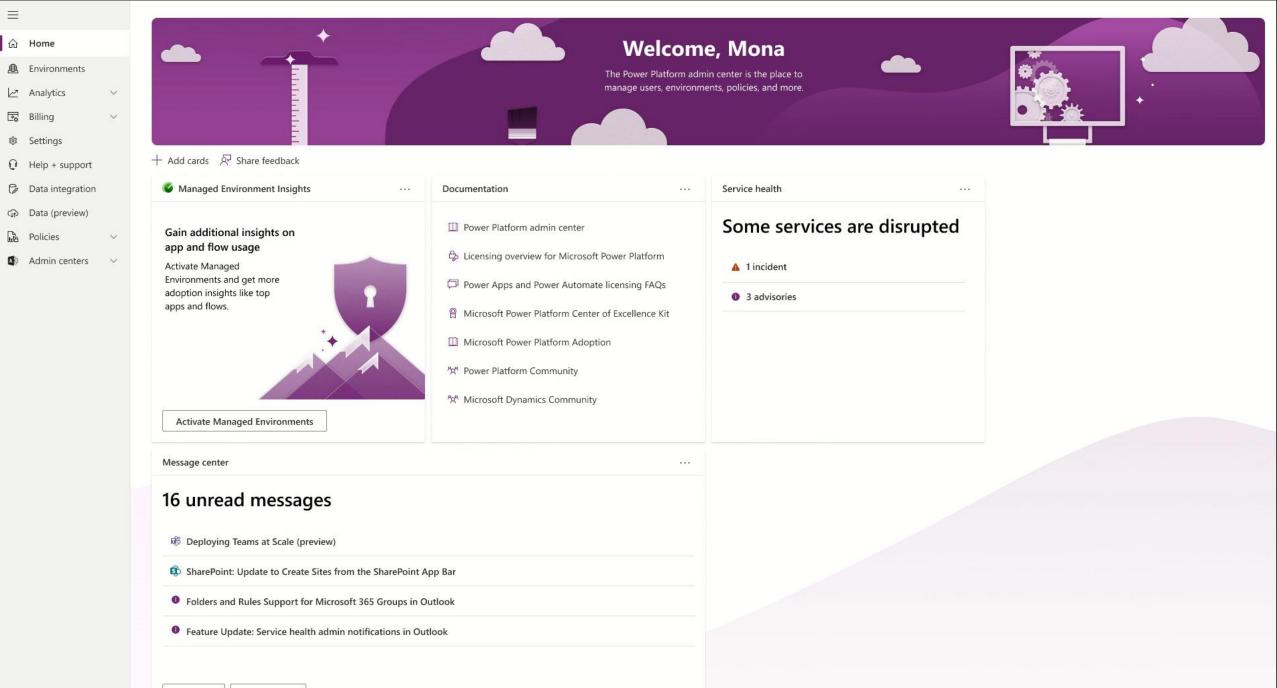


## Managed Environments

More visibility More control Less effort

	Archive	🛆 Report 🗸 🥎 R	eply 🛛 🗠 Reply all	$ ightarrow$ Forward $\[ \begin{subarray}{c} \label{eq:Forward} \[ \bed{subard} \[ \begin{subarray}{c} eq:$	/ Unread 🛛 🔿 Categorize 🗸	🏳 Flag / Unflag 🗸 🥫 Assign po	olicy -> 🕞 Print				~
See what	at happened	in the 4 Manag	ged Environmer	nts this week						# 1 ∨ 🔍 ∨	
IVIP	crosoft Power F O Luca Machetti	Platform (No Reply) i							☺ ←	≪ → 🗄 … Thu 8/25/2022 2:59 PM	Î
				Microsoft Power Platform	n			R			
				eview the dige or the week of .	st on Managed   June 11, 2022	Environments					
				See all analytics >							
				Here's what happened	in the 4 Managed Environm	ents in the last month:					
				52 Active apps	12 Active flows	376 Active app users					
			Th	onsider cleaning these lese apps haven't run in a v intacting the owners to up	while. For organizational hyg	giene and security, consider					
			A	рр	Environment	Last launch*					
				<b>pp1</b> 47	Environment1	October 31, 2021					
				<b>pp2</b> 32	Environment2	November 11, 2021					-







### Automation COE toolkit

# Drive automation adoption and measure ROI


https://aka.ms/AutomateCoE

Prover Appa		the B Case + Non D Ductions E De	Dises.				6		V . 7 . D					
-	HR Onboarding In-		a Ches Goes	1000 - Ang	- 2 14+ 12 14	CELOR OF ADE	AP-0000071011		without of					
- v	General Related													
	Contraction of the second													
The bearing	E-martine -	AP dominion	Ronary Presain Challengen	Complex No. 241		Private	Calegry & De	-	- 1					
with large	Nets	· M Crisselling	Property Incompany	CHE Reduction		Preside	Lai Campier 🔺 🖬	Pear						
-	Inte	* Internet	Samerica	streams.	22 301PM	D Such								
Income Data	Departments load	· # Cottoring trough Automation	Date		Department	÷	Status		Initential					
call Balances	Destroy	B Turner Frencher	15.09/0521	85,002	18		- at		× 14	1.965				
and the second second	Barray Deter	Weillard												
laiden Minerey A.,	Restrict Designation	Weldow/PACerdina.com/com/	Total Project	s 21	4 19		red Projects is Potential		\$65K	Vending machin		nent		
Comption Balan			28	0	3 shouth		1M		617K	Manage Financi		ces		
and the state of t	NOT Dates		20	hideed	5440	3			pert lawren	inter for				
tes inste bank.	Arts Number DF				stimated Saving				Project Summary					
	Automation Steps Birl Cole Ages %		Q 10.74	-	-				Name	Dept.	Status	Rationalised Servings	Complexity Scare	1
			30.64						Accessit Letterk	Information Submolog	Approal	\$41.670	10	
	ANG Healty Cost Per Titl And Assault Treats	#1,00			-				Odrotyp replacement in wendrop tracticiest	Furthering	Approved	EMALTER	25	1
	Minutes	36.00	30.55	•					Chell materials and services	Packaling	Approval	\$16,018	37	
			5						Coals apply at record	frank	Approval	\$118	7.1	
Longention Carrier 🗇			\$ 10.41	e	-	-			culture order processing	Furthering	Approved	\$25,739	- 59	
			1			9			Ediver Digital Products	Purchairig	Approved	\$16,836	14	
			10.35		-	-			Document Processing - Impertant Pares	Human Resources	Approved	94,211		
									Ht Orbranding	Putter Resources	Submitted	\$175,948	98	
			30,24						Manage Financial Dessurces		1.0mmbad	314,017	1	
									Manage Human Capital	manan Records	Approved	877,341	37	
_			50.30						Official ding Talks	Hutar Argunta	Approad	EL342		
0.00	0				1				Operate IT User Support	Information Technolog		11.794	4	
			0 10.04	. Pia 1	0				Order lagitup parts	Purchailing	Approad	\$15,138		
	2				28	40	80 8		Order materials and services		Approval	KIGSS	- 12	
				0		Complexity Sci		0	Total	Provide State		\$1,810,321		1
	-		41 (b) (a) (7.1	ingent the base of the	5.8.1	000000000	0.0					1.040	and the second second	es - property 1
UTOMATIC	AR & Little		A CONTRACTOR OF THE OWNER											

# **Power Platform**



Skilling





#### **Program benefits**

On successful completion of the program, you'll help uncover business problems where technology can benefit the daily operations for any organization. Additionally, you'll use Microsoft Power Platform to <u>analyze data</u>, <u>build solutions</u>, <u>automate processes</u>, and <u>create intelligent chatbots</u>.

#### Learn with a guided curriculum

Discover new skills with interactive learning paths and hands-on labs, and you can attend instructor-led webinars.

#### Get certification vouchers

Program participants will be awarded vouchers to register for Microsoft Power Platform certification exams.

#### **Receive recognition**

By completing the learning paths, you'll be awarded community-recognized badges to help you advance or find new career opportunities.

#### Be part of a community

You'll have support along the way and will have access to experts, peers, and local events.



### New Microsoft Learn: Think like a Maker series

This learning path will guide you through the key decisions that are made throughout the entire process. It will focus on the "**why's**" behind the "how's."

- **Plan** your project like a pro
- **Design** your project like a pro
- Make your app like a pro
- **Test** your app like a pro
- **Deploy and refine** *your app like a pro*

Think like a Maker series: Plan and deploy your Power App - Training | Microsoft Learn

# Next steps Go "all in" with low-code

Check out our Adoption Resources aka.ms/ppadoption

Promote participation in our career switcher program, aka.ms/powerup

Power Platform – 2022 Release Wave 2 Launch - YouTube